



SAP[®] SOA Integration – Enterprise Service Monitoring

- Tools for Monitoring SOA Scenarios
- Forward Error Handling (FEH) and Error
 Conflict Handler (ECH) Configuration Tips
- SAP Application Interface Framework (AIF) Customization Best Practices
- Detailed Message Monitoring and Reprocessing Examples

Table of Contents

Foreword					
Preface					
1		t is SOA integration monitoring and r handling?	13		
	1.1	SOA Integration	13		
	1.2	SOA monitoring and error handling	15		
	1.3	Tools for monitoring SOA scenarios	20		
2	Loca	al Integration Engine Monitor	25		
	2.1	Activation and initial configuration	25		
	2.2	Message monitoring and error monitoring	25		
	2.3	Message reprocessing	28		
	2.4	Content-based Message Search	30		
3	Forward Error Handling and Error and Conflict Handler		39		
	3.1	Concept	39		
	3.2	Activation and initial configuration	41		
	3.3	Message monitoring and error monitoring	42		
	3.4	Message reprocessing	54		
	3.5	Content-based message search	59		

	3.6	Worklists	62
	3.7	Object linking	65
4	SAP	Application Interface Framework	69
	4.1	Activation and initial configuration	69
	4.2	Additional configuration for Interface Monitor	79
	4.3	Interface Monitor	82
	4.4	Message monitoring and error monitoring	87
	4.5	Hints for error monitoring	98
	4.6	Content-based message search	101
	4.7	Object linking	111
	4.8	Hiding structures	115
	4.9	Defining changable fields	116
	4.10	Snapshots	118
5	Summary		121
Α	The Author		125
В	Index		
С	Disclaimer		

2 Local Integration Engine Monitor

Local Integration Engine Monitor is the most well known and most commonly used application for monitoring SOA integration scenarios in backend application systems. There's very little configuration required to make it run, but it has some features which can make it much easier to use. We will explore those features in this chapter.

2.1 Activation and initial configuration

In standard SAP, the Local Integration Engine Monitor does not require any activation and both kinds of asynchronous web services (mediated and point-to-point) will run through this monitor.

2.2 Message monitoring and error monitoring

Message monitoring and error monitoring is done with the same tool—transaction SXMB_MONI • MONITOR FOR PROCESSES XML MESSAGES, or directly from transaction SXI_MONITOR.

There are a number of standard selection criteria like sender/receiver interface name, namespace, system, as well as some more advanced selection criteria like Message ID, Error ID, etc. (see Figure 2.1).

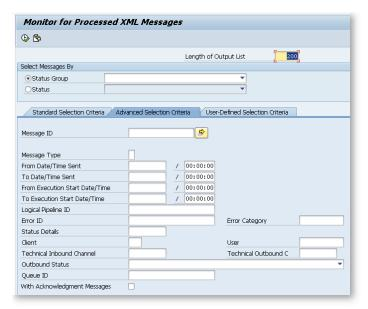


Figure 2.1: Advanced selection criteria

After we run the selection, we can see all of the messages. If we double-click on any of them, we can see the contents of the message in the INBOUND MESSAGE • PAYLOADS • MAIN DOCUMENT section (see Figure 2.2).

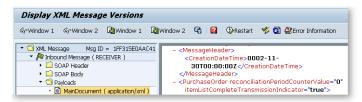


Figure 2.2: Content of the SOAP message

In the event of an error, we will be able to see the red flag and short status on the first screen of the application.

If the web service was using a fault message type and was programmed correctly, then we can see some additional details by clicking on the red flag as shown in Figure 2.3 below.

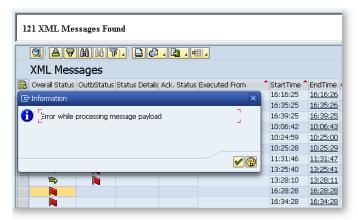
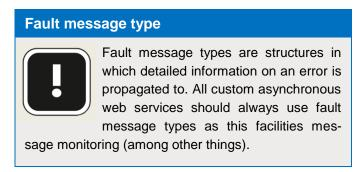


Figure 2.3: Error monitoring



A more detailed error description, or any other error information, can always be found by drilling down into the message content (double-click on the message) and by opening the error section of the SOAP HEADER as shown in Figure 2.4.

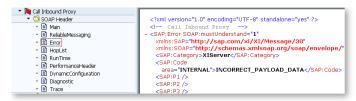


Figure 2.4: Error section of the SOAP header

As we can see, message and error monitoring with the use of Local Integration Engine Monitor is primarily done with the use of XML messages. The expectation is that the user knows how to work with XML standard. For that reason, it is not very user friendly compared to other SAP SOA integration monitoring tools.

2.3 Message reprocessing

Message reprocessing is one of the most typical tasks during day-to-day work with SOA integration scenarios. Messages tend to fail for different reasons and they either need to be reprocessed (which in some cases means that the content of the message also needs to be changed), or cancelled. A message which cannot or should not be reprocessed needs to be cancelled. A cancelled message is the only identification that an error was checked and proper action was taken. You can cancel messages directly from monitoring transaction by selecting the message that you want to cancel and EDIT • CANCEL MESSAGE WITH ERRORS from the menu (see Figure 2.5).

It's also possible to cancel messages from a special program called RSXMB_CANCEL_MESSAGES. In the event that you need to cancel a lot of messages, it is advisable to run it with this program.

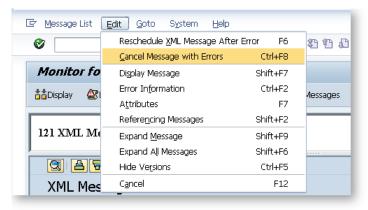


Figure 2.5: Cancelling messages from the message monitor

RSXMB CANCEL MESSAGES—test mode



Each time you use this special program to cancel messages, you should run it first in the test mode to see if the selection criteria you've used selects the correct messages. Only after you're

sure that the selection was correct, run the program once more without test mode turned on.

If we know that the message can be reprocessed manually, which means that the error should no longer happen, we can deal with it similarly as cancelling the message. We need to select the message and click on the RESTART button in the menu (see Figure 2.6).



Figure 2.6: Restarting messages from transaction SXMB MONI

B Index

/ /AIF/CUST_FUNC 115 /AIF/CUST_HINTS 101 /AIF/CUST_IF 71 /AIF/ERR/ 87	Application Integration Framework 20 Application Interface Framework 23
/AIF/ERROR_CHANGE _REPORT 117 /AIF/GENERATE_MSG _STAT_SNAP 119	B Backend application system 17
/AIF/IDXTBL 108 /AIF/IFMON 82 /AIF/PERS_CGR 97 /AIF/REP_AC_ASGN 96, 97 /AIF/REP_AC_DEF 96 /AIF/RESTART_MSG 97	E ECH_MONI_SEL 44 Enabler 69 Enterprise service bus 17 Error and Conflict Handler 22
/AIF/STD_IDX_TBL	F
/AIF/TEMPL_RESTART _AUTO_REPR 97 /AIFX/ERR_WEB 82, 95 /SAPPO/WL_CHANGE 64	Forward Error Handling 22, 39 Forward Error Handling/Error and Conflict Handler 20
•	Н
A acknowledgment 40	Hierarchical Derivation Service 41

ı

index table 103 Interface Monitor 82

L

Local Integration
Engine monitor 20

M

Mediated SOA
integration scenario
18
multiple selection index
table 110

P

Post Processing Office 41 Post-mapping payload 50 Pre-mapping payload 50

Persistent mode 57

R

RSXMB_CANCEL_ME SSAGES 28

S

Service Interface 46
Service oriented
architecture 13
SOA integration
scenario 16
SXI_MONITOR 25
SXMS_EXTRACT_MES
SAGES 34
SXMS_LMS_CONF 31
Synchronous scenario
16

Т

Transient mode 57

W

Worklist 62